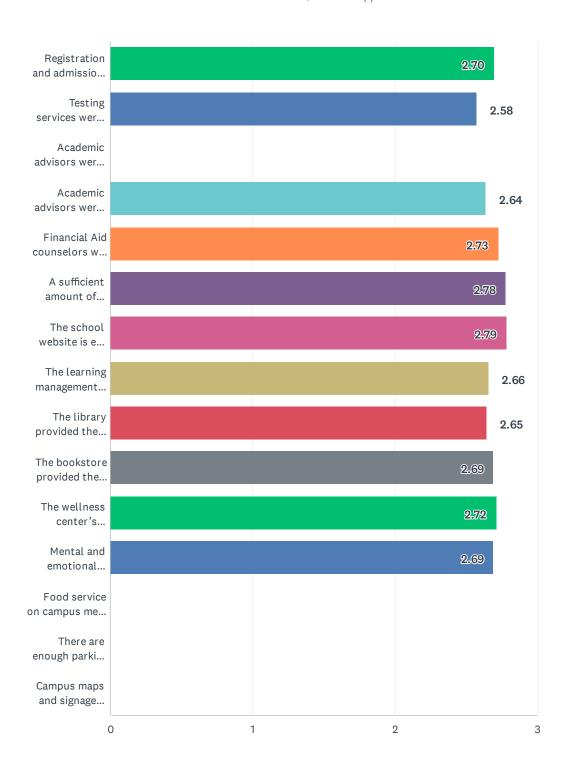
Experiences with support services

Answered: 1,233 Skipped: 44

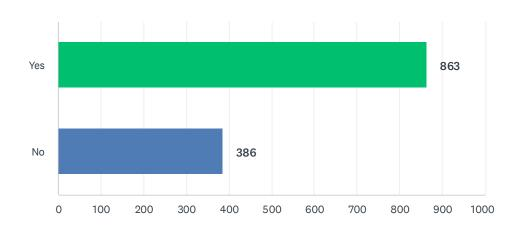


Graduating Student Survey

	NEEDS IMPROVEMENT	FAIR	EXCELLENT	N/A: DID NOT USE	TOTAL	WEIGHTED AVERAGE
Registration and admission staff were knowledgeable and helpful.	3.89% 48	19.87% 245	66.99% 826	9.25% 114	1,233	2.70
Testing services were available when needed.	5.27% 65	20.44% 252	48.74% 601	25.55% 315	1,233	2.58
Academic advisors were knowledgeable and available in a reasonable amount of time.	0.00%	0.00%	0.00%	0.00%	0	0.00
Academic advisors were able to assist with questions on majors and related careers.	4.06% 50	23.11% 285	58.56% 722	14.27% 176	1,233	2.64
Financial Aid counselors were knowledgeable and helpful.	1.87% 23	19.71% 243	64.07% 790	14.36% 177	1,233	2.73
A sufficient amount of financial aid was available to me.	0.89% 11	10.79% 133	44.28% 546	44.04% 543	1,233	2.78
The school website is easy to navigate and provides information I need.	0.73%	11.52% 142	49.64% 612	38.12% 470	1,233	2.79
The learning management system (Canvas) is easy to use.	3.97% 49	19.46% 240	57.83% 713	18.73% 231	1,233	2.66
The library provided the resources, services, and hours of operation needed for support.	2.35% 29	10.54% 130	30.58% 377	56.53% 697	1,233	2.65
The bookstore provided the resources, services, and hours of operation needed for support.	1.62% 20	7.70% 95	26.28% 324	64.40% 794	1,233	2.69
The wellness center's equipment and hours of operation fit my needs.	0.57% 7	15.98% 197	45.26% 558	38.20% 471	1,233	2.72
Mental and emotional health services, including email tips, are accessible and helpful.	1.54% 19	8.27% 102	27.41% 338	62.77% 774	1,233	2.69
Food service on campus meets my needs.	0.00%	0.00%	0.00%	0.00%	0	0.00
There are enough parking spots at this institution.	0.00%	0.00%	0.00%	0.00%	0	0.00
Campus maps and signage make the campus easy to navigate.	0.00%	0.00%	0.00%	0.00%	0	0.00

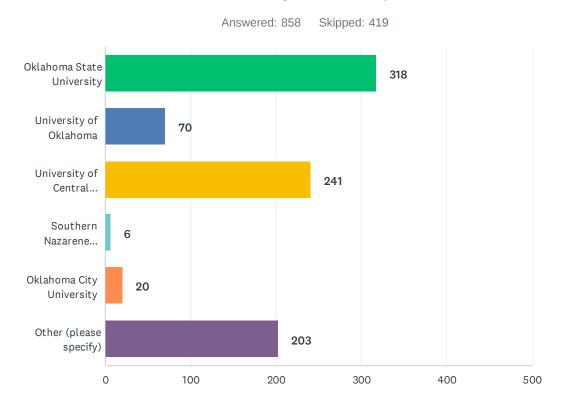
Plan for further education toward a bachelor's or higher degree

Answered: 1,249 Skipped: 28



ANSWER CHOICES	RESPONSES	
Yes	69%	863
No	31%	386
TOTAL		1,249

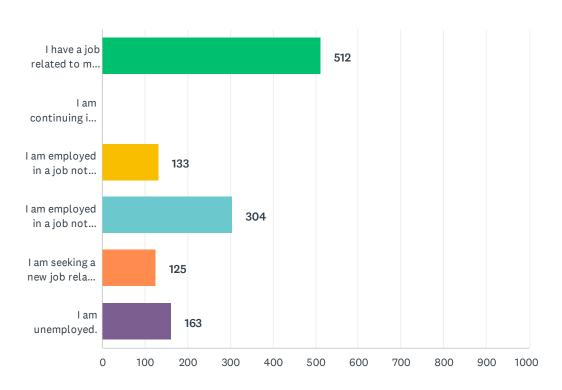
If planning to continue education, what are the preferred choices for college/university?



ANSWER CHOICES	RESPONSES	
Oklahoma State University	37% 3.	818
University of Oklahoma	8%	70
University of Central Oklahoma	28% 24	241
Southern Nazarene University	1%	6
Oklahoma City University	2%	20
Other (please specify)	24% 29	203
TOTAL	88	858

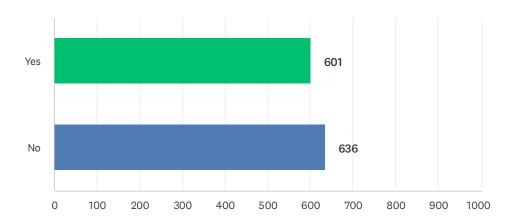
Current Employment

Answered: 1,237 Skipped: 40



ANSWER CHOICES	RESPO	NSES
I have a job related to my degree.	41%	512
I am continuing in a job related to my degree.	0%	0
I am employed in a job not related to my degree and not planning to change.	11%	133
I am employed in a job not related to my degree, but I am seeking a new job related to my degree.	25%	304
I am seeking a new job related to my degree.	10%	125
I am unemployed.	13%	163
TOTAL		1,237

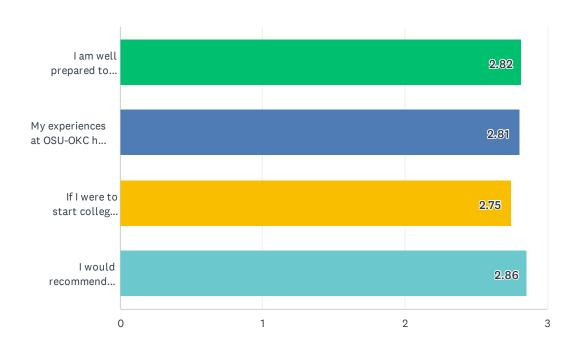
Opportunities for career advancement after degree completion



ANSWER CHOICES	RESPONSES
Yes	49% 601
No	51% 636
TOTAL	1,237

Overall experience at OSU-OKC

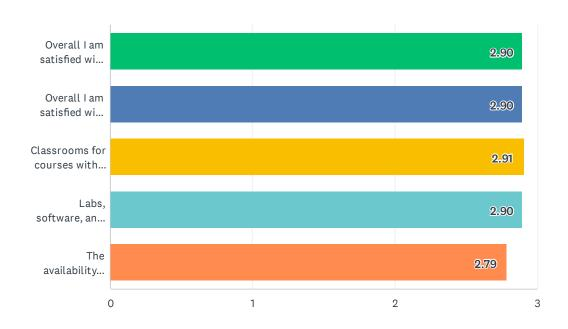
Answered: 1,206 Skipped: 71



	DISAGREE	NEUTRAL	AGREE	TOTAL	WEIGHTED AVERAGE
I am well prepared to undertake the plans I made for myself after graduating from college.	0.50%	16.67% 201	82.84% 999	1,206	2.82
My experiences at OSU-OKC have prepared me to accomplish my goals.	1.00% 12	16.83% 203	82.17% 991	1,206	2.81
If I were to start college again, I would enroll at OSU-OKC.	2.99% 36	18.66% 225	78.36% 945	1,206	2.75
I would recommend OSU-OKC to family and friends.	1.16% 14	11.77% 142	87.06% 1,050	1,206	2.86

Experiences with courses in the degree program

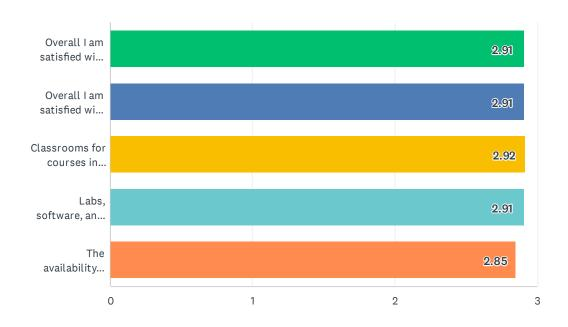
Answered: 1,277 Skipped: 0



	DISAGREE	NEUTRAL	AGREE	N/A	TOTAL	WEIGHTED AVERAGE
Overall I am satisfied with course content and quality of instruction in courses within my degree program.	1.10% 14	7.20% 92	88.72% 1,133	2.98% 38	1,277	2.90
Overall I am satisfied with the testing and grading procedures in courses within my degree program.	0.94% 12	8.22% 105	87.86% 1,122	2.98%	1,277	2.90
Classrooms for courses within my degree program provide a comfortable environment that facilitates learning.	1.02% 13	6.58% 84	83.32% 1,064	9.08% 116	1,277	2.91
Labs, software, and other technology used in my major courses were up to date and appropriate for courses within my degree program.	1.10% 14	6.81% 87	86.06% 1,099	6.03% 77	1,277	2.90
The availability and quality of online courses in my degree program is equal to or better than traditional classroom courses.	4.39% 56	11.90% 152	80.03% 1,022	3.68% 47	1,277	2.79

Experiences with course in General Education (English, History, Political Science, Humanities, Science, etc.)

Answered: 1,249 Skipped: 28



	DISAGREE	NEUTRAL	AGREE	N/A	TOTAL	WEIGHTED AVERAGE
Overall I am satisfied with course content and quality of the general education courses required for my degree.	0.56% 7	7.53% 94	86.39% 1,079	5.52% 69	1,249	2.91
Overall I am satisfied with the testing and grading	0.56%	7.85%	86.23%	5.36%		
procedures of the general education courses required for my degree.	7	98	1,077	67	1,249	2.91
Classrooms for courses in general education courses	0.40%	6.41%	83.03%	10.17%		
provide a comfortable environment that facilitates learning.	5	80	1,037	127	1,249	2.92
Labs, software, and technology used in my non-major	0.64%	6.97%	84.31%	8.09%		
courses were up to date and appropriate for the course.	8	87	1,053	101	1,249	2.91
The availability and quality of online courses in general	2.32%	9.77%	81.99%	5.92%		
education is equal to or better than traditional classroom courses.	29	122	1,024	74	1,249	2.85